

the sensor people





Part no.: 50135714 LCS-1M18P-F08NNO-M12 Capacitive sensor



Figure can vary

Contents

- Technical data
- Dimensioned drawings
- Electrical connection
- Circuit diagrams
- · Operation and display
- Accessories
- Notes



info@leuze.com • www.leuze.com We reserve the right to make technical changes • eng 2017-07-21 1 / 9

Part no.: 50135714 – LCS-1M18P-F08NNO-M12 – Capacitive sensor

Technical data

Basic data			
Series	LCS-1		
Switching distance S _n	1 8 mm		
Assured switching distance	8 mm		
	6 mm		
Electrical data			
Protective circuit	Polarity reversal protection		
	Short circuit protected		
Performance data			
Supply voltage	10 30 V, DC		
Residual ripple	0 10 %, From U _B		
Open-circuit current	15 mA		
Temperature drift, max. (in % of Sr)	20 %		
Repeatability, max. (in % of Sr)	2 %		
Rated operating current	100 mA		
Outputs			
Number of digital switching outputs	1 Piece(s)		
Switching outputs			
Туре	Digital switching output		
Voltage type	DC		
Switching output 1			
Assignment	Connection 1, pin 4		
Switching element	Transistor, NPN		
Switching principle	NO (normally open)		
Timing			
Switching frequency	100 Hz		
Connection			
Number of connections	1 Piece(s)		
Connection 1			
Type of connection	Connector		
Function	Voltage supply		
Thus ad size	Signal OUT		
Thread size	M12		
Туре	Male		
Material	Plastic		
No. of pins	4 -pin		
Encoding	A-coded		
Mechanical data			
Design	Cylindrical		
Thread size	M18 x 1 mm		
Dimension (Ø x L)	18 mm x 88.5 mm		
Type of installation	Embedded		
Housing material	Plastic, Polybutylene (PBT)		
Sensing face material Plastic, Polybutylene (PBT)			

Cover material

Plastic, Polybutylene (PBT)/polyamide (PA 12)

▲ Leuze electronic

Part no.: 50135714 – LCS-1M18P-F08NNO-M12 – Capacitive sensor

Net weight	21 g
Operation and display	
Type of display	LED
Number of LEDs	2 Piece(s)
Switching distance, adjustable	Yes
Environmental data	
Ambient temperature, operation	-25 85 °C
Certifications	
Degree of protection	IP 67
Protection class	111
Certifications	c UL US
Standards applied	IEC 60947-5-2
Correction factors	
Acetone	0.75
Acrylic resin	0.1 0.25
Alcohol	0.85
Ammonia	0.7 0.85
Aniline	0.4
Gasoline	0.1
Celluloid	0.15
Liquid chlorine	0.1
Ebonite	0.15
Epoxy resin	0.15 0.35
Crude oil	0.05
Ethanol	0.85
Ethylene glycol	0.93
Freon R22 and 502 (liquid)	0.35
Grain	0.15 0.3
Glass	0.2 0.55
Glycerin	0.98
Rubber	0.15 0.9
Wood, wet	0.6 0.85
Wood, dry	0.1 0.4
Carbon dioxide	0
Air	0
Marble	0.5
Flour	0.05
Melamine resin	0.25 0.55
Milk powder	0.2
Nylon	0.2 0.3
Oil-containing paper	0.25
Paper	0.1
Polyamide	0.3
Polyester resin	0.15 0.5
Pressboard	0.1 0.3

Leuze electronic

Part no.: 50135714 – LCS-1M18P-F08NNO-M12 – Capacitive sensor

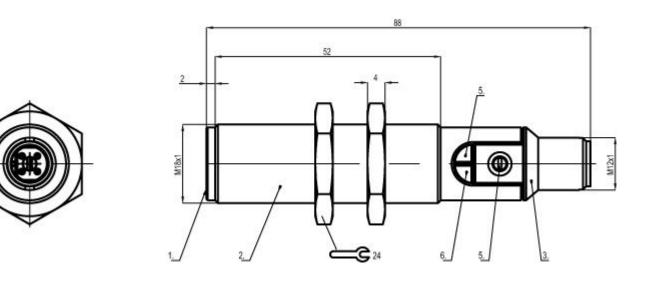
PTFE	0.1		
Quartz glass	0.2		
Salt	0.35		
Sand	0.15 0.3		
Water	1		
Cement dust	0.25		
Sugar	0.15		
Classification			
eCl@ss 8.0	27270102		
eCl@ss 9.0	27270102	27270102	

EC002715

Dimensioned drawings

All dimensions in millimeters

ETIM 5.0



- Active surface Housing 1
- Cover
- Potentiometer
- 2 3 4 5 6 Green LED, operating voltage display Yellow LED, function indicator

Electrical connection

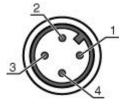
Connection 1	
Type of connection	Connector
Function	Voltage supply Signal OUT
Thread size	M12
Туре	Male
Material	Plastic
No. of pins	4 -pin

Leuze electronic

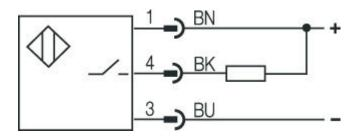
Part no.: 50135714 – LCS-1M18P-F08NNO-M12 – Capacitive sensor

Connection 1	
Encoding	A-coded

Pin	Pin assignment	Conductor color
1	+1030 V DC	Brown
2	n.c.	White
3	GND	Blue
4	OUT	Black



Circuit diagrams



Operation and display

LEDs

LED	Display	Meaning
1	Green, continuous light	Ready
2	Yellow, continuous light	Switching output/switching state

Accessories

Connection technology - Connection cables

Part no.	Designation	Article	Description
	K-D M12A-4P-10m- FAB	Connection cable	Connection 1: Connector, M12, Axial, Female, A-coded, 4 -pin Connection 2: Open end Shielded: No Cable length: 10,000 mm Sheathing material: FAB
50104570	K-D M12A-4P-2m- FAB	Connection cable	Connection 1: Connector, M12, Axial, Female, A-coded, 4 -pin Connection 2: Open end Shielded: No Cable length: 2,000 mm Sheathing material: FAB

▲ Leuze electronic

Part no.: 50135714 – LCS-1M18P-F08NNO-M12 – Capacitive sensor

	Part no.	Designation	Article	Description
W	50104572	K-D M12A-4P-5m- FAB	Connection cable	Connection 1: Connector, M12, Axial, Female, A-coded, 4 -pin Connection 2: Open end Shielded: No Cable length: 5,000 mm Sheathing material: FAB
W	50112961	K-D M12W-4P-10m- FAB	Connection cable	Connection 1: Connector, M12, Angled, Female, A-coded, 4 -pin Connection 2: Open end Shielded: No Cable length: 10,000 mm Sheathing material: FAB
W	50104571	K-D M12W-4P-2m- FAB	Connection cable	Connection 1: Connector, M12, Angled, Female, A-coded, 4 -pin Connection 2: Open end Shielded: No Cable length: 2,000 mm Sheathing material: FAB
Ŵ	50104573	K-D M12W-4P-5m- FAB	Connection cable	Connection 1: Connector, M12, Angled, Female, A-coded, 4 -pin Connection 2: Open end Shielded: No Cable length: 5,000 mm Sheathing material: FAB
Ŵ	50130654	KD U-M12-4A- P1-020	Connection cable	Connection 1: Connector, M12, Axial, Female, A-coded, 4 -pin Connection 2: Open end Shielded: No Cable length: 2,000 mm Sheathing material: PUR
W	50130672	KD U-M12-4A- P1-020-DP	Connection cable	Connection 1: Connector, M12, Axial, Female, A-coded, 4 -pin Connector, LED: Yes, 1 Piece(s) Connection 2: Open end Shielded: No Cable length: 2,000 mm Sheathing material: PUR
W	50130657	KD U-M12-4A- P1-050	Connection cable	Connection 1: Connector, M12, Axial, Female, A-coded, 4 -pin Connection 2: Open end Shielded: No Cable length: 5,000 mm Sheathing material: PUR
W	50130675	KD U-M12-4A- P1-050-DP	Connection cable	Connection 1: Connector, M12, Axial, Female, A-coded, 4 -pin Connector, LED: Yes, 1 Piece(s) Connection 2: Open end Shielded: No Cable length: 5,000 mm Sheathing material: PUR
W	50130658	KD U-M12-4A- P1-100	Connection cable	Connection 1: Connector, M12, Axial, Female, A-coded, 4 -pin Connection 2: Open end Shielded: No Cable length: 10,000 mm Sheathing material: PUR
Ŵ	50130676	KD U-M12-4A- P1-100-DP	Connection cable	Connection 1: Connector, M12, Axial, Female, A-coded, 4 -pin Connector, LED: Yes, 1 Piece(s) Connection 2: Open end Shielded: No Cable length: 10,000 mm Sheathing material: PUR

▲ Leuze electronic

Part no.: 50135714 – LCS-1M18P-F08NNO-M12 – Capacitive sensor

	Part no.	Designation	Article	Description
W	50130648	KD U-M12-4A- V1-020	Connection cable	Connection 1: Connector, M12, Axial, Female, A-coded, 4 -pin Connection 2: Open end Shielded: No Cable length: 2,000 mm Sheathing material: PVC
W	50130652	KD U-M12-4A- V1-050	Connection cable	Connection 1: Connector, M12, Axial, Female, A-coded, 4 -pin Connection 2: Open end Shielded: No Cable length: 5,000 mm Sheathing material: PVC
W	50130653	KD U-M12-4A- V1-100	Connection cable	Connection 1: Connector, M12, Axial, Female, A-coded, 4 -pin Connection 2: Open end Shielded: No Cable length: 10,000 mm Sheathing material: PVC
Ŵ	50132431	KD U-M12-4A- V1-200	Connection cable	Connection 1: Connector, M12, Axial, Female, A-coded, 4 -pin Connection 2: Open end Shielded: No Cable length: 20,000 mm Sheathing material: PVC
W	50132430	KD U-M12-4A- V1-300	Connection cable	Connection 1: Connector, M12, Axial, Female, A-coded, 4 -pin Connection 2: Open end Shielded: No Cable length: 30,000 mm Sheathing material: PVC
Ŵ	50130692	KD U-M12-4W- P1-020	Connection cable	Connection 1: Connector, M12, Angled, Female, A-coded, 4 -pin Connection 2: Open end Shielded: No Cable length: 2,000 mm Sheathing material: PUR
W	50130718	KD U-M12-4W- P1-020-DP	Connection cable	Connection 1: Connector, M12, Angled, Female, A-coded, 4 -pin Connector, LED: Yes, 1 Piece(s) Connection 2: Open end Shielded: No Cable length: 2,000 mm Sheathing material: PUR
W	50130694	KD U-M12-4W- P1-050	Connection cable	Connection 1: Connector, M12, Angled, Female, A-coded, 4 -pin Connection 2: Open end Shielded: No Cable length: 5,000 mm Sheathing material: PUR
Ŵ	50130720	KD U-M12-4W- P1-050-DP	Connection cable	Connection 1: Connector, M12, Angled, Female, A-coded, 4 -pin Connector, LED: Yes, 1 Piece(s) Connection 2: Open end Shielded: No Cable length: 5,000 mm Sheathing material: PUR
Ŵ	50130695	KD U-M12-4W- P1-100	Connection cable	Connection 1: Connector, M12, Angled, Female, A-coded, 4 -pin Connection 2: Open end Shielded: No Cable length: 10,000 mm Sheathing material: PUR



Part no.: 50135714 – LCS-1M18P-F08NNO-M12 – Capacitive sensor

	Part no.	Designation	Article	Description
Ŵ	50130721	KD U-M12-4W- P1-100-DP	Connection cable	Connection 1: Connector, M12, Angled, Female, A-coded, 4 -pin Connector, LED: Yes, 1 Piece(s) Connection 2: Open end Shielded: No Cable length: 10,000 mm Sheathing material: PUR
W	50130688	KD U-M12-4W- V1-020	Connection cable	Connection 1: Connector, M12, Angled, Female, A-coded, 4 -pin Connection 2: Open end Shielded: No Cable length: 2,000 mm Sheathing material: PVC
W	50130690	KD U-M12-4W- V1-050	Connection cable	Connection 1: Connector, M12, Angled, Female, A-coded, 4 -pin Connection 2: Open end Shielded: No Cable length: 5,000 mm Sheathing material: PVC
Ŵ	50130691	KD U-M12-4W- V1-100	Connection cable	Connection 1: Connector, M12, Angled, Female, A-coded, 4 -pin Connection 2: Open end Shielded: No Cable length: 10,000 mm Sheathing material: PVC
Ŵ	50132641	KD U-M12-4W- V1-200	Connection cable	Connection 1: Connector, M12, Angled, Female, A-coded, 4 -pin Connection 2: Open end Shielded: No Cable length: 20,000 mm Sheathing material: PVC

Mounting technology - Mounting brackets

	Part no.	Designation	Article	Description
-C	50113548	BT D18M.5		Diameter, inner: 18 mm Design of mounting device: Angle, L-shape Mounting bracket, at system: Through-hole mounting Mounting bracket, at device: Screw type Type of mounting device: Rigid Material: Stainless steel

Mounting technology - Rod mounts

	Part no.	Designation	Article	Description
Q.	50117490	BTU D18M-D12		Design of mounting device: Mounting system Mounting bracket, at system: Through-hole mounting Mounting bracket, at device: Screw type Type of mounting device: Clampable, Adjustable, Turning, 360° Material: Metal

Part no.: 50135714 – LCS-1M18P-F08NNO-M12 – Capacitive sensor

Mounting technology - Other

	Part no.	Designation	Article	Description
STAT.	50132729	AC D18M-CS	Clamp	Contains: 2x M24 mounting nut Diameter, inner: 18 mm Design of mounting device: Mounting clamp Mounting bracket, at system: Screw type, Through-hole mounting Mounting bracket, at device: Insertable, Clampable with limit stop Type of mounting device: Clampable, With limit stop Material: Metal
	50111501	MC 018K	Clamp	Diameter, inner: 18 mm Design of mounting device: Mounting clamp Mounting bracket, at system: Through-hole mounting Mounting bracket, at device: Clampable Type of mounting device: Rigid Material: Plastic
	50111502	MC 018K-LS	Clamp	Diameter, inner: 18 mm Design of mounting device: Mounting clamp Mounting bracket, at system: Through-hole mounting Mounting bracket, at device: Clampable with limit stop Type of mounting device: Rigid Material: Plastic

Notes

Observe intended use!

- This product is not a safety sensor and is not intended as personnel protection.
- The product may only be put into operation by competent persons.
- Only use the product in accordance with its intended use.