

the sensor people





Part no.: 50137044 HT3C/4X-M8 Diffuse sensor with background suppression





Figure can vary

Contents

- Technical data
- Dimensioned drawings
- Electrical connection
- Diagrams
- · Operation and display
- Accessories
- Notes



Part no.: 50137044 – HT3C/4X-M8 – Diffuse sensor with background

Technical data

Basic data	
Series	3C
Operating principle	Scanning principle with background suppression
Optical data	
Black-white error	< 10% up to 220 mm
Operating range	Guaranteed operating range
Operating range, white 90%	0.005 0.45 m
Operating range, gray 18%	0.01 0.34 m
Operating range, black 6%	0.015 0.22 m
Operating range limit	Typical operating range
Operating range limit	0.005 0.45 m
Adjustment range	15 450 mm
Beam profile	Focused
Light source	LED, Red
LED light wavelength	633 nm
Transmitted-signal shape	Pulsed
LED protection class	Exempt group (in acc. with EN 62471)
Type of light-spot geometry	Round
Focus	Fixed
Focal distance	200 mm
Electrical data	
<i>Electrical data</i> Protective circuit	Short circuit protected Polarity reversal protection
Protective circuit	
Protective circuit Performance data	Polarity reversal protection
Protective circuit Performance data Supply voltage	Polarity reversal protection 10 30 V, DC, Incl. residual ripple
Protective circuit Performance data Supply voltage Residual ripple	Polarity reversal protection 10 30 V, DC, Incl. residual ripple 0 15 %, From U _B
Protective circuit Performance data Supply voltage Residual ripple Open-circuit current	Polarity reversal protection 10 30 V, DC, Incl. residual ripple 0 15 %, From U _B
Protective circuit Performance data Supply voltage Residual ripple Open-circuit current Outputs	Polarity reversal protection 10 30 V, DC, Incl. residual ripple 0 15 %, From U _B 0 15 mA
Protective circuit Performance data Supply voltage Residual ripple Open-circuit current Outputs Number of digital switching outputs	Polarity reversal protection 10 30 V, DC, Incl. residual ripple 0 15 %, From U _B 0 15 mA
Protective circuit Performance data Supply voltage Residual ripple Open-circuit current Outputs Number of digital switching outputs Switching outputs	Polarity reversal protection 10 30 V, DC, Incl. residual ripple 0 15 %, From UB 0 15 mA 1 Piece(s)
Protective circuit Performance data Supply voltage Residual ripple Open-circuit current Outputs Number of digital switching outputs Switching outputs Voltage type	Polarity reversal protection 10 30 V, DC, Incl. residual ripple 0 15 %, From UB 0 15 mA 1 Piece(s) DC
Protective circuit Performance data Supply voltage Residual ripple Open-circuit current Outputs Number of digital switching outputs Switching outputs Voltage type Switching current, max.	Polarity reversal protection 10 30 V, DC, Incl. residual ripple 0 15 %, From UB 0 15 mA 1 Piece(s) DC 100 mA High: ≥(UB-2V)
Protective circuit Performance data Supply voltage Residual ripple Open-circuit current Outputs Number of digital switching outputs Switching outputs Voltage type Switching current, max. Switching voltage	Polarity reversal protection 10 30 V, DC, Incl. residual ripple 0 15 %, From UB 0 15 mA 1 Piece(s) DC 100 mA High: ≥(UB-2V)
Protective circuit Performance data Supply voltage Residual ripple Open-circuit current Outputs Number of digital switching outputs Switching outputs Voltage type Switching current, max. Switching voltage Switching output 1	Polarity reversal protection 10 30 V, DC, Incl. residual ripple 0 15 %, From UB 0 15 mA 1 Piece(s) DC 100 mA High: ≥(UB-2V) Low: ≤2V
Protective circuit Performance data Supply voltage Residual ripple Open-circuit current Outputs Number of digital switching outputs Switching outputs Voltage type Switching voltage Switching voltage Switching output 1 Assignment	Polarity reversal protection 10 30 V, DC, Incl. residual ripple 0 15 %, From UB 0 15 mA 1 Piece(s) DC 100 mA High: ≥(UB-2V) Low: ≤2V Connection 1, pin 4
Protective circuit Performance data Supply voltage Residual ripple Open-circuit current Outputs Number of digital switching outputs Switching outputs Voltage type Switching current, max. Switching voltage Switching output 1 Assignment Switching element	Polarity reversal protection 10 30 V, DC, Incl. residual ripple 0 15 %, From UB 0 15 mA I Piece(s) DC 100 mA High: ≥(UB-2V) Low: ≤2V Connection 1, pin 4 Transistor, PNP
Protective circuit Performance data Supply voltage Residual ripple Open-circuit current Outputs Number of digital switching outputs Switching outputs Voltage type Switching current, max. Switching output 1 Assignment Switching element Switching principle	Polarity reversal protection 10 30 V, DC, Incl. residual ripple 0 15 %, From UB 0 15 mA I Piece(s) DC 100 mA High: ≥(UB-2V) Low: ≤2V Connection 1, pin 4 Transistor, PNP
Protective circuit Performance data Supply voltage Residual ripple Open-circuit current Outputs Number of digital switching outputs Switching outputs Voltage type Switching current, max. Switching output 1 Assignment Switching principle	Polarity reversal protection 10 30 V, DC, Incl. residual ripple 0 15 %, From UB 0 15 mA 1 Piece(s) DC 100 mA High: ≥(UB-2V) Low: ≤2V Connection 1, pin 4 Transistor, PNP Light switching
Protective circuit Performance data Supply voltage Residual ripple Open-circuit current Outputs Number of digital switching outputs Switching outputs Voltage type Switching current, max. Switching voltage Switching output 1 Assignment Switching principle Timing Switching frequency	Polarity reversal protection 10 30 V, DC, Incl. residual ripple 0 15 %, From UB 0 15 mA 1 Piece(s) DC 100 mA High: ≥(UB-2V) Low: ≤2V Connection 1, pin 4 Transistor, PNP Light switching 1,000 Hz

Connection

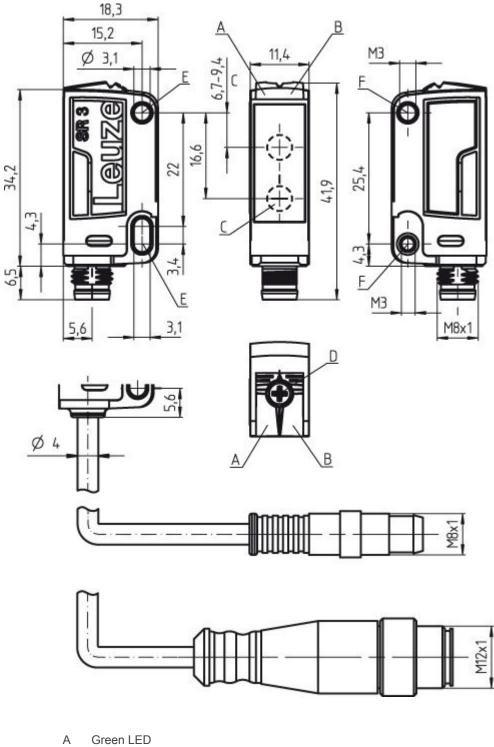
Part no.: 50137044 – HT3C/4X-M8 – Diffuse sensor with background

Connection 1					
Type of connection	Connector				
Function	Voltage supply Signal OUT	Voltage supply Signal OUT			
Thread size	M8	M8			
Туре	Male	Male			
Material	Metal				
No. of pins	4 -pin				
lechanical data					
Design	Cubic				
Dimension (W x H x L)	11.4 mm x 34.2 mm x 18.3 mm				
lousing material	Plastic, PC-ABS				
ens cover material	Plastic / PMMA				
let weight	10 g				
lousing color	Red				
ype of fastening	Via optional mounting device Through-hole mounting				
Compatibility of materials	ECOLAB				
Operation and display					
ype of display	LED	_			
lumber of LEDs	2 Piece(s)				
Operational controls	Multiturn potentiometer				
function of the operational control	Scanning range adjustment				
Environmental data					
mbient temperature, operation	-40 60 °C				
mbient temperature, storage	-40 70 °C				
Certifications					
egree of protection	IP 69K IP 67				
Protection class	III				
Certifications	c UL US				
tandards applied	IEC 60947-5-2				
Classification					
Cl@ss 8.0	27270904				
Cl@ss 9.0	27270904				
ETIM 5.0 EC002719					

Dimensioned drawings

All dimensions in millimeters

Part no.: 50137044 – HT3C/4X-M8 – Diffuse sensor with background



- Yellow LED
- Optical axis
- ABCDEF
- Multiturn potentiometer Mounting sleeve (standard) Threaded sleeve (3C.B series)

Electrical connection

Connection 1	
Type of connection	Connector

Part no.: 50137044 – HT3C/4X-M8 – Diffuse sensor with background

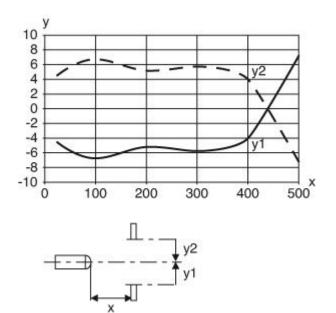
Connection 1	
Function	Voltage supply Signal OUT
Thread size	M8
Туре	Male
Material	Metal
No. of pins	4 -pin
Encoding	

Pin	Pin assignment
1	V+
2	n.c.
3	GND
4	OUT 1



Diagrams

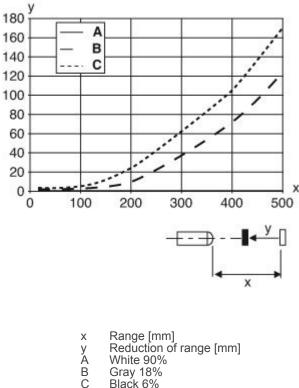
Typ. response behavior (white 90 %)



x Distance [mm] y Misalignment [mm]

Part no.: 50137044 – HT3C/4X-M8 – Diffuse sensor with background

Typ. black/white behavior



- Gray 18% Black 6%

Operation and display

LEDs

LED	Display	Meaning
1	Green, continuous light	Ready
2	Yellow, continuous light	Object detected

Accessories

Connection technology - Connection cables

Part no.	Designation	Article	Description
50130854	KD U-M8-4A- P1-020	Connection cable	Connection 1: Connector, M8, Axial, Female, 4 -pin Connection 2: Open end Shielded: No Cable length: 2,000 mm Sheathing material: PUR
50130855	KD U-M8-4A- P1-030	Connection cable	Connection 1: Connector, M8, Axial, Female, 4 -pin Connection 2: Open end Shielded: No Cable length: 3,000 mm Sheathing material: PUR

Part no.: 50137044 – HT3C/4X-M8 – Diffuse sensor with background

Part no.	Designation	Article	Description
50130856	KD U-M8-4A- P1-050	Connection cable	Connection 1: Connector, M8, Axial, Female, 4 -pin Connection 2: Open end Shielded: No Cable length: 5,000 mm Sheathing material: PUR
50130857	KD U-M8-4A- P1-100	Connection cable	Connection 1: Connector, M8, Axial, Female, 4 -pin Connection 2: Open end Shielded: No Cable length: 10,000 mm Sheathing material: PUR
50130858	KD U-M8-4A- P1-150	Connection cable	Connection 1: Connector, M8, Axial, Female, 4 -pin Connection 2: Open end Shielded: No Cable length: 15,000 mm Sheathing material: PUR
50130859	KD U-M8-4A- P1-200	Connection cable	Connection 1: Connector, M8, Axial, Female, 4 -pin Connection 2: Open end Shielded: No Cable length: 20,000 mm Sheathing material: PUR
50130848	KD U-M8-4A- V1-020	Connection cable	Connection 1: Connector, M8, Axial, Female, 4 -pin Connection 2: Open end Shielded: No Cable length: 2,000 mm Sheathing material: PVC
50130849	KD U-M8-4A- V1-030	Connection cable	Connection 1: Connector, M8, Axial, Female, 4 -pin Connection 2: Open end Shielded: No Cable length: 3,000 mm Sheathing material: PVC
50130850	KD U-M8-4A- V1-050	Connection cable	Connection 1: Connector, M8, Axial, Female, 4 -pin Connection 2: Open end Shielded: No Cable length: 5,000 mm Sheathing material: PVC
50130851	KD U-M8-4A- V1-100	Connection cable	Connection 1: Connector, M8, Axial, Female, 4 -pin Connection 2: Open end Shielded: No Cable length: 10,000 mm Sheathing material: PVC
50130852	KD U-M8-4A- V1-150	Connection cable	Connection 1: Connector, M8, Axial, Female, 4 -pin Connection 2: Open end Shielded: No Cable length: 15,000 mm Sheathing material: PVC
50130853	KD U-M8-4A- V1-200	Connection cable	Connection 1: Connector, M8, Axial, Female, 4 -pin Connection 2: Open end Shielded: No Cable length: 20,000 mm Sheathing material: PVC

Part no.: 50137044 – HT3C/4X-M8 – Diffuse sensor with background

	Part no.	Designation	Article	Description
Ŵ	50130873	KD U-M8-4W- P1-020	Connection cable	Connection 1: Connector, M8, Angled, Female, 4 -pin Connection 2: Open end Shielded: No Cable length: 2,000 mm Sheathing material: PUR
Ŵ	50130880	KD U-M8-4W- P1-020-DP	Connection cable	Connection 1: Connector, M8, Angled, Female, 4 -pin Connector, LED: Yes, 1 Piece(s) Connection 2: Open end Shielded: No Cable length: 2,000 mm Sheathing material: PUR
Ŵ	50130874	KD U-M8-4W- P1-030	Connection cable	Connection 1: Connector, M8, Angled, Female, 4 -pin Connection 2: Open end Shielded: No Cable length: 3,000 mm Sheathing material: PUR
Ŵ	50130875	KD U-M8-4W- P1-050	Connection cable	Connection 1: Connector, M8, Angled, Female, 4 -pin Connection 2: Open end Shielded: No Cable length: 5,000 mm Sheathing material: PUR
Ŵ	50130881	KD U-M8-4W- P1-050-DP	Connection cable	Connection 1: Connector, M8, Angled, Female, 4 -pin Connector, LED: Yes, 1 Piece(s) Connection 2: Open end Shielded: No Cable length: 5,000 mm Sheathing material: PUR
Ŵ	50130876	KD U-M8-4W- P1-100	Connection cable	Connection 1: Connector, M8, Angled, Female, 4 -pin Connection 2: Open end Shielded: No Cable length: 10,000 mm Sheathing material: PUR
W	50130882	KD U-M8-4W- P1-100-DP	Connection cable	Connection 1: Connector, M8, Angled, Female, 4 -pin Connector, LED: Yes, 1 Piece(s) Connection 2: Open end Shielded: No Cable length: 10,000 mm Sheathing material: PUR
Ŵ	50130869	KD U-M8-4W- V1-020	Connection cable	Connection 1: Connector, M8, Angled, Female, 4 -pin Connection 2: Open end Shielded: No Cable length: 2,000 mm Sheathing material: PVC
Ŵ	50130877	KD U-M8-4W- V1-020-DP	Connection cable	Connection 1: Connector, M8, Angled, Female, 4 -pin Connector, LED: Yes, 1 Piece(s) Connection 2: Open end Shielded: No Cable length: 2,000 mm Sheathing material: PVC
Ŵ	50130870	KD U-M8-4W- V1-030	Connection cable	Connection 1: Connector, M8, Angled, Female, 4 -pin Connection 2: Open end Shielded: No Cable length: 3,000 mm Sheathing material: PVC



Part no.: 50137044 – HT3C/4X-M8 – Diffuse sensor with background

Part no.	Designation	Article	Description
50130871	KD U-M8-4W- V1-050	Connection cable	Connection 1: Connector, M8, Angled, Female, 4 -pin Connection 2: Open end Shielded: No Cable length: 5,000 mm Sheathing material: PVC
50130878	KD U-M8-4W- V1-050-DP	Connection cable	Connection 1: Connector, M8, Angled, Female, 4 -pin Connector, LED: Yes, 1 Piece(s) Connection 2: Open end Shielded: No Cable length: 5,000 mm Sheathing material: PVC
50130872	KD U-M8-4W- V1-100	Connection cable	Connection 1: Connector, M8, Angled, Female, 4 -pin Connection 2: Open end Shielded: No Cable length: 10,000 mm Sheathing material: PVC
50130879	KD U-M8-4W- V1-100-DP	Connection cable	Connection 1: Connector, M8, Angled, Female, 4 -pin Connector, LED: Yes, 1 Piece(s) Connection 2: Open end Shielded: No Cable length: 10,000 mm Sheathing material: PVC

Connection technology - Interconnection cables

	Part no.	Designation	Article	Description
	50130913	KDS U-M8-4A- M8-4A-P1-003	Interconnection cable	Connection 1: Connector, M8, Axial, Female, 4 -pin Connection 2: Connector, M8, Axial, Male, 4 -pin Shielded: No Cable length: 300 mm Sheathing material: PUR
	50130914	KDS U-M8-4A- M8-4A-P1-006	Interconnection cable	Connection 1: Connector, M8, Axial, Female, 4 -pin Connection 2: Connector, M8, Axial, Male, 4 -pin Shielded: No Cable length: 600 mm Sheathing material: PUR
	50130915	KDS U-M8-4A- M8-4A-P1-010	Interconnection cable	Connection 1: Connector, M8, Axial, Female, 4 -pin Connection 2: Connector, M8, Axial, Male, 4 -pin Shielded: No Cable length: 1,000 mm Sheathing material: PUR
	50130916	KDS U-M8-4A- M8-4A-P1-020	Interconnection cable	Connection 1: Connector, M8, Axial, Female, 4 -pin Connection 2: Connector, M8, Axial, Male, 4 -pin Shielded: No Cable length: 2,000 mm Sheathing material: PUR

Part no.: 50137044 – HT3C/4X-M8 – Diffuse sensor with background

Mounting technology - Mounting brackets

	Part no.	Designation	Article	Description
	50118542	BT 200M.5	Mounting bracket	Design of mounting device: Angle, L-shape Mounting bracket, at system: Through-hole mounting Mounting bracket, at device: Screw type Type of mounting device: Adjustable Material: Stainless steel
	50124651	BT 205M	Mounting device set	Contains: 10x Design of mounting device: Angle, L-shape Mounting bracket, at system: Through-hole mounting Mounting bracket, at device: Screw type Type of mounting device: Rigid Material: Metal
APP-	50060511	BT 3	Mounting device	Design of mounting device: Angle, L-shape Mounting bracket, at system: Through-hole mounting Mounting bracket, at device: Screw type Type of mounting device: Rigid Material: Metal
	50105585	BT 3.1	Mounting strap set	Contains: 10x Design of mounting device: Retaining clip Mounting bracket, at system: Through-hole mounting Mounting bracket, at device: Screw type Type of mounting device: Rigid Material: Metal
I IIII	50105546	BT 3B	Mounting device	Design of mounting device: Angle, L-shape Mounting bracket, at system: Through-hole mounting Mounting bracket, at device: Screw type Type of mounting device: Rigid Material: Metal

Mounting technology - Rod mounts

	Part no.	Designation	Article	Description
ţ,	50117256	BTU 200M-D10	Mounting system	Contains: 2x M3 x 18 screw, 2x position washers Design of mounting device: Mounting system Mounting bracket, at system: For 10 mm rod, Sheet-metal mounting Mounting bracket, at device: Screw type Type of mounting device: Clampable, Adjustable, Turning, 360° Material: Metal
Ê	50117255	BTU 200M-D12	Mounting system	Contains: 2x M3 x 18 screw, 2x position washers Design of mounting device: Mounting system Mounting bracket, at system: For 12 mm rod, Sheet-metal mounting Mounting bracket, at device: Screw type Type of mounting device: Clampable, Adjustable, Turning, 360° Material: Metal
Ê	50117254	BTU 200M-D14	Mounting system	Contains: 2x M3 x 18 screw, 2x position washers Design of mounting device: Mounting system Mounting bracket, at system: For 14 mm rod, Sheet-metal mounting Mounting bracket, at device: Screw type Type of mounting device: Clampable, Adjustable, Turning, 360° Material: Metal
	50120426	BTU 200M.5-D12	Mounting system	Contains: 2x M3 x 18 screw, 2x M3 mounting nut, 2x position washers Design of mounting device: Mounting system Mounting bracket, at system: For 12 mm rod Mounting bracket, at device: Screw type Type of mounting device: Turning, 360°, Clampable, Adjustable Material: Stainless steel

Part no.: 50137044 – HT3C/4X-M8 – Diffuse sensor with background

Notes

Observe intended use!

- This product is not a safety sensor and is not intended as personnel protection.
- The product may only be put into operation by competent persons.
- Only use the product in accordance with its intended use.

For UL applications:

• For UL applications, use is only permitted in Class 2 circuits in accordance with the NEC (National Electric Code).

 These proximity switches shall be used with UL Listed Cable assemblies rated 30V, 0.5A min, in the field installation, or equivalent (categories: CYJV/CYJV7 or PVVA/PVVA7)

- Light source: Average life expectancy 100,000 h at an ambient temperature of 25 °C
- · Response time: For short decay times, an ohmic load of approx. 5 kOhm is recommended
- Sum of the output currents for both outputs, 50 mA for ambient temperatures > 40 °C