ϵ **IO**-Link

Model Number

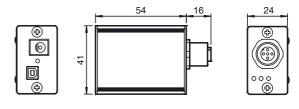
IO-Link-Master02-USB

IO-Link Master with M12 x 1 connector socket, 5-pin

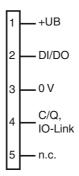
Product information

The IO-Link USB master is used for communication with IO-Link devices. Its purpose is to connect IO-Link sensors to a PC USB port. Following installation of the supplied FDT tools, connected IO-Link sensors can be conveniently configured and parameterized. Sensor diagnostics is also possible. For sensors with a low current consumption, power is supplied directly via the USB master. For sensors with a higher current consumption, an additional external power supply is available. The device is extremely well suited for testing purposes and for commissioning and service operations.

Dimensions



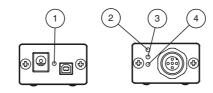
Electrical connection



Pinout



Indicators/operating means



1	Operating display	yellow			
2	Signal display CH1 (C/Q)	green/yellow			
3	Signal display CH2 (DI/DO)	yellow			
4	Frror display	red			

Technical data				
dicators/operating means				
Function indicator		communication: LED green status display: LED yellow diagnostic display: LED red Operating voltage indicator: yellow LED		
Electrical specifications				
Operating voltage	U_B	24 V DC / USB 5 V DC		
Operating current	I _B	< = 500 mA		
Interface				
Interface type		IO-Link		
Protocol		IO-Link V1.1, IO-Link V1.0		
Supported baud rates		COM 1 (4.8 kBaud) , COM 2 (38.4 kBaud) , COM 3 (230.4 kBaud)		
Output				
Load current		max. 80 mA via USB for sensor supply voltage 1 A via external power supply		
Ambient conditions				
Ambient temperature		0 45 °C (32 113 °F)		
Storage temperature		-40 80 °C (-40 176 °F)		
Relative humidity		95 % non-condensing		
Mechanical specifications				
Degree of protection		IP20 (when properly connected)		
Connection		IO-Link port: 5-pin, M12x1 socket, A-coded Operating voltage : DC-9, 2.1 mm USB 2.0 : MiniB USB plug-in connector		
Material				
Housing		Aluminum		
Mass		approx. 100 g		
General information				
Scope of delivery		USB connection cable 24 V DC power supply IO-Link USB Master 2.0		
Approvals and certificates				
Approvals		CE		

Accessories

V19-G-BK2M-PUR-U-V1-G

Connection cable, M12 to M12, 8/4-pin, PUR cable

IO-Link USB Master DTM 2.0

Communication DTM for operating the IO-Link USB Master 2.0

PACTware 4.1

FDT Framework

IODD Interpreter DTM

Software for the integration of IODDs in a frame application (e. g. PACTware)

V15-G-1M-PUR-V15-G

Connecting cable, M12 to M12, PUR cable 5-pin

Other suitable accessories can be found at www.pepperl-fuchs.com

FPEPPERL+FUCHS